# **Technical Data Sheet**




# Thick-film power resistor RTS-01

Page 1 of 3

08.11.2019 / ver. 2.0

#### **Characteristics**



#### **Description**

RTS series high power resistors are made in a thick film technology on stainless steel substrate. Resistors are characterized by a high power at small size, high resistance to temporary overloads and very low inductance which make them useful at high power and high frequency applications. Mounting holes dimensions are compliant with standard thick film heat-sinkable power resistors, which allows for an easy replacement. Various types of connectors are available, in standard resistors are equipped with 5/A screw connectors. Resistors are designed for use with suitable heatsink.

#### **Features**

- Very good power/volume ratio
- Power applications up to 1000W
- Wide ohmic range
- Flat design
- Non inductive
- Easy mounting
- RoHS compliant



### **Technical Specifications**

	RTS-01-100	RTS-01-200			
Resistance range	0,1 Ω 1 ΜΩ				
Resistance tolerance	±5%, ±10 %				
Power rating (on heatsink)	100W	200W			
Electric strength voltage	2,5 kV				
Temperature coefficient	$\pm 100 \text{ ppm}/^{0}\text{C} \text{ (available also } \pm 1500 \text{ ppm}/^{0}\text{C} \text{ )}$				
Max operating temperature	$170~^0\mathrm{C}$ (available also $300^0\mathrm{C}$ )				
External dimensions	38 x 25 x 2 mm	38 x 38 x 2 mm			
Mounting - torque for contacts M4	1,6 Nm 1,8 Nm				



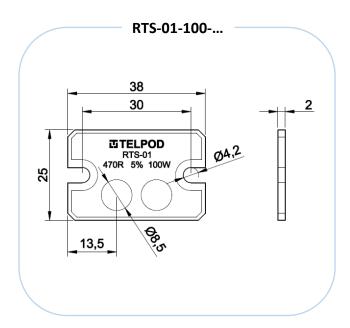
# Thick-film power resistor RTS-01

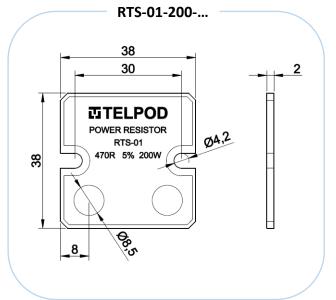
Page **2** of **3** 

08.11.2019 / ver. 2.0

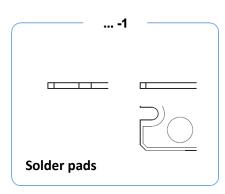
#### **External dimensions**

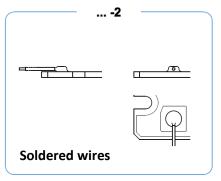
[mm]

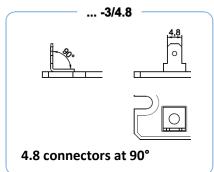


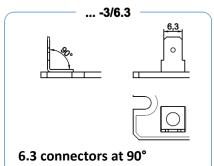


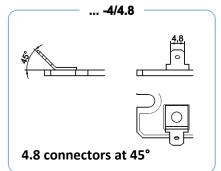
### Types of terminals

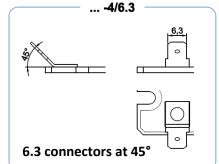












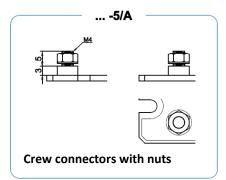
# **Technical Data Sheet**

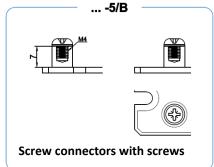


# Thick-film power resistor RTS-01

Page **3** of **3** 

08.11.2019 / ver. 2.0





The recommended tightening torque for **5/A** and **5/B** connections is **1.2** Nm

## Mounting to the heat sink

The resistor should be screwed to the heat sink with M4 screws. In order to ensure effective heat transfer, we recommend using thermocouples dedicated specifically to our products. More information on <a href="https://example.com/RTS-THERMOPADS">RTS-THERMOPADS</a>.

## **Ordering informations**

Series	-	Power	-	Resistance	ı	Tolerance	-	Terminal
RTS-01		100 W 200 W		OR1   1M		5 % 10 %		1 2 3/4.8 3/6.3 4/4.8 4/6.3 5/A 5/B

#### **Example**

RTS-01 - 100 - 1R - 5 - 5/A

RTS-01 series resistor with power 100W, resistance  $100 \pm 5\%$  with screws and nut connections.

TELPOD S.A.

Pilsudskiego 63A 32-050 Skawina www.telpod.pl **Sales Division** 

Tel.: +48 (0)12 257 10 35 Fax: +48 (0)12 257 10 13 order@telpod.pl **Technical Division** 

Tel.: +48 (0)12 257 10 12 thickfilm@telpod.pl